HOLIDAYS HOMEWORK CLASS- PRE- PRIMARY



Dear Children,

- You Matter to us most and we All Miss You!!!!!
- Stay Safe
- Be Kind to your Family
- Get Creative

"This too shall pass. And we will pick up right where we left off!!!"

Summer Vacations are at our doorsteps. Holidays are a well deserved opportunity to relax and rewind by indulging in activities that are pleasurable, at the same time educative. To ensure that the children have constructive holidays, some activity based projects have been designed which they are surely going to enjoy.

It's a sincere request to all to complete holiday projects and home assignments on time. Practice your hobbies or inculcate new hobbies. Summer Holidays Homework is an initiative on our part, to inculcate innovativeness, creativity and interest in the tasks assigned to our students. Please ensure that your child completes the assignments neatly.

As we all know the whole country is facing this new SARS CoV-2 lineage B.1.1.7 which is highly transmissible and more powerful than the previous one .So here are some safety measures to safeguard ourselves and keep ourselves healthy:-

- 1. Increase your hand washing and hygiene measures.
- 2. Double up your mask to prevent infected droplets from reaching your nasal passage.
- 3. Maintain social distancing.
- 4. Water is vital for kids growth therefore keep them hydrated with different kinds of fluids and fruits eg. water, orange, apple, cucumber, juice, shakes, watermelon etc.
- 5. Offer a variety of food options to kids so that they develop their taste. You do not need to force them to eat but can offer them a few bites to start with.
- 6. Develop the clean plate rule, by instructing them not to waste food served on one's plate.
- 7. Engage children in a total of 20 minutes of physical activity everyday.
- 8. Stay away from junk food and cold drinks.
- 9. Habituate your kids to go to bed early and rise early.

Let's make them Independent

"If teaching is to be effective with young children, it must assist them to advance on the way to independence"

Make your child more independent by teaching him/her various activities like:

- Buttoning and unbuttoning the shirt.
- Laying the table.
- Feeding self using fork, spoon, glass and cup.
- Folding mats and clothes.
- Arranging their toy shelf / tidying the toys.
- Wearing shoes and socks.
- Zipping school bag and clothes.
- Sorting and pairing house hold items.
- Wiping the tables / cleaning the windows pane.
- Washing vegetables and fruits.








LANGUAGE SKILLS:

ENGLISH

Stories

• Children have an innate love for stories. Stories create magic and a sense of wonder in their world. It is a unique way for students to develop their vocabulary and understanding. Watch the stories given below about Browny Bear with your child. Ask them to listen carefully. Once you finish a story ask them questions about what they learned from Browny Bear. (Give a high 5 for their answers to see how much they learned)



- https://www.youtube.com/watch?v=uDCvq3oHBig
- https://www.youtube.com/watch?v=4QU5uWeGBFQ
 https://www.youtube.com/watch?v=hV6m0fin6Wg



- Watch the rhymes below with your kid. Discuss the rhymes and the habits that were talked about with the children. Practice the alphabet song daily. Make sure to enjoy the rhythm of the songs and rhymes with your child!
- https://www.youtube.com/watch?v=dUXk8Nc5qQ8
- https://www.youtube.com/watch?v=RE29EUeJAb0
- https://www.youtube.com/watch?v=tWe93wO0VmE
- https://www.youtube.com/watch?v=7nHSULrhHr4



Practice the following action words with your child daily. Use these words in a sentence so that the children can learn. Try to make new sentences for your child's vocabulary development.



- https://www.youtube.com/watch?v= ma ZOdUBQM
- https://www.youtube.com/watch?v=BXWNhq-IPD8

READING AND WRITING TIME

- Make colourful flashcards of pastel sheet from a to z of size 3 x 3 inches.
- Write letters a to z in English 1 notebook (5 times)
- Colour the letter that matches the beginning sound .(worksheet attached)
- Circle the ending sound. (worksheet attached)
- Integrated activity book do page 11.
- My English book Do pg 3 8.

हिंदी -

क से ह तक के व्यंजनों की पहचान करना सीखे व नीचे दिए ऐप को डाउनलोड कर ले । इसमें बच्चों की बहुत सी गतियविधियां दी है, जिसके माध्यम से बच्चे बहुत कुछ सीख जायेंगे।

https://play.google.com/store/apps/details?id=com.hegodev.hindyarnmala

- 8 से 10 वाक्यों वाली एक सुंदर कहानी याद करे और उनके प्रॉप्स भी बनाए I
- कविताएं याद करे:- 1. वर्णमाला गीत (Link Given below)
 https://www.youtube.com/watch?v=U-r996ia0YU
 - 2. छोटे बच्चे (Rhyme already given)
- दिए गए चित्रों को पहचानकर उनका पहला अक्षर लिखें । (कार्याभ्यास पत्रिका)
- बाल माधुरी पुस्तिका पृष्ठ- 1 7 करें ।

- क्रियाकलाप:- क से ह तक के सभी व्यंजनों के फ्लैशकार्ड्स बनाये | (3 x 3 inch के माप के कार्ड्स) घर में अपने आसपास की वस्तुओं का चुनाव करे और उनके आरंभिक व्यंजन को पहचान कर उन पर व्यंजन फ़्लैशकार्ड रखे |
- उदहारण क –कलम . कार



ब -बरतन





COGNITIVE SKILLS

• FOR BRAIN FITNESS -

To develop cognitive abilities, such as memory and concentration, we have sleek and well designed fun activities for kids, so that they can understand pre-number and basic number concepts along with learning about surroundings and encourage them to think on their own .

- **COMPARE SIZES.** Place your foot next to your child's foot and ask her which is longer or shorter. Have a ruler or tape measure on hand to compare the sizes and help him/her differentiate between big and small, long and short, tall and short, more and less.
- COUNT OBJECTS IN EVERYDAY CONTEXT. Ask your child to count the buttons on your shirt, the oranges you put in the grocery bag, the forks needed to set the table, or the stairs to the front door. Start with small numbers and add a few as your child is ready for a challenge.

• COLOR SORTING TRAIN -This game will help in cognitive development. Make a colourful train of A4 size sheets of different colours (specimen attached). Things

needed - small items of different colours. How to Play -Mix up items of all the colours together. Now ask your toddler to sort items of the same colour and place them each in appropriate compartment of the train according to their colour.



MAKE A NUMBER PIZZA



Its fun to learn numbers from different creative activities to make your own number Pizza. This activity will not only enhance your cognitive development but will also give you opportunity to sort and learn different shapes. Kindly go through the given link for this activity.

https://youtu.be/NCasGJxEPFw

WORKSHEETS TIME

- ➤ Kindergarten Mathematic Book-Do page 21 to 24.
- > Join the dots and complete the picture. (Worksheet attached)
- > Compare the pictures and spot the differences.
- > Draw pictures according to given instructions. (worksheet attached)

ENVIRONMENTAL STUDIES

SENSORY ACTIVITIES- Sensory play stimulates many important early skills and brings countless benefits to children. It helps children to experiment and explore with different materials and texture. So let us enjoy some fun filled sensory activities.

- BUBBLE PLAY Watch the bubble float and feel them on skin, burst them and have fun (simple liquid soap water in small tub can be used for it)
- SOUND GAME Scrunch various kinds of papers (butter paper, gift paper, foil paper, news paper) and hear the different sounds.
- GUESSING BAG Make your own sensory bag by putting four to five different shape object in a bag, close your eyes and now touch, feel and guess the object you pick from the bag.

My surroundings -

• MYSELF

"Self Introduction is the first impression"

Learn a few sentences on the topic Myself which will include child's name, age, address, parent's contact number, favorite cartoon, fruits and vegetables.

MY FAMILY

Take number of circles according to your family members. Draw their faces on it. Then paste them in your E.V.S notebook (one side plain and one side ruled) make a beautiful border reflecting a photo frame.

Play an online family game

https://learnenglishkids.britishcouncil.org/word-games/family

- ✓ Click on the above link
- ✓ Listen to the audio given along with to understand the given word.
- ✓ Then click on the hand icon to select.
- ✓ Drag the word under the correct picture.
- ✓ See your score when completed.

CREATIVE SKILLS



Children generally tend to have short attention span. Fun and creativity are the only ways to involve children in the learning process. Grab your child's attention using available stationeries like crayons, glue, paint, newspaper and other waste material and let their creativity shine through following activities

- Colouring is the favorite activity of every kid. Fun with colour book provides an opportunity to stimulate dexterity in children. Dopages1 to 5 (fun with colour book). We would also like to share a link related to colouring strokes as a stimulant to enhance their creative skills.
- Drawing is fun for children. It is a form of self expression and sparks the imagination skills in them. To enhance their creative skills, children can draw different shapes by using objects.

 Following Link for shape drawing is shared for your reference

https://www.youtube.com/watch?v=Rz6twBLWxog (link for your reference)

• Printing activities are best way to familiarize children with different media. Do bottle printing.

Please refer to following link for method of doing bottle printing

Link:-https://youtu.be/0D7TH4 AOwM

- Craft work for mothers day
- Express your creative skills by making a necklace

with pendant by using paper, beads, straw, flower or any other material for your mother on the occasion of Mother's Day. Write "Love you Mom" on the pendant. Please click the picture of you and your mother wearing the necklace. You can take ideas from the pictures given below and show your creativity. Your creativity will be appreciated.





PHYSICAL ACTIVITIES

Young children love to play together, but with the outbreak of the coronavirus (COVID-19) pandemic, play dates with friends and games with large groups are sadly not safe ideas. Physical distancing is a responsible way to protect ourselves and others, but for little ones learning about the world around them and connecting with their peers through play, it can be especially challenging. But just because your children are stuck inside doesn't mean they can't have fun .We can provide them opportunities and can have fun time too for their physical development -

- Do yoga exercise daily. Sharing a few links follow to be healthyhttps://www.youtube.com/watch?v=oYI0TPJOuGk https://www.youtube.com/watch?v=CITc2AxYnPY https://www.youtube.com/watch?v=YKmRB2Z3g2s
- > Play indoor games with family for example- walking on straight line, walk on different shapes, walk like animals https://www.youtube.com/watch?v=DYPTJj6hd44.
- > Ball Games -Throwing, catching, kicking, and rolling large, lightweight, softballs.

ACTION SONGS, ACTION DANCE" TO KEEP BOREDOM AT BAY.....

Regular physical activities will help children to maintain and improve their physical fitness, plus they will stop them from getting bored.

SHAKE YOUR SILLIES OUT- Children will learn to move and dance. The kids have a blast with this silly and fun brain break action song.

https://youtu.be/69f9sCwhwYk(uses control and click to open this link)



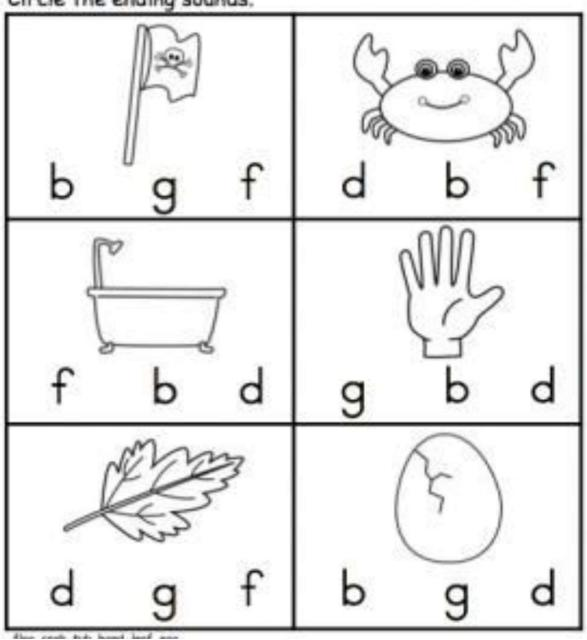
HOLIDAYS HOMEWORK . CLASS- PRE- PRIMARY

Name:	Calan di	a la a alambi		Book
00000	i	e beginnir S	t souna	q
Call Line	a	n	P	i
PISS .	Р	i	а	n
Đ,	s	i	а	t
A.	t	а	Р	i
	Р	n	s	i

HOLIDAYS HOMEWORK. CLASS- PRE- PRIMARY

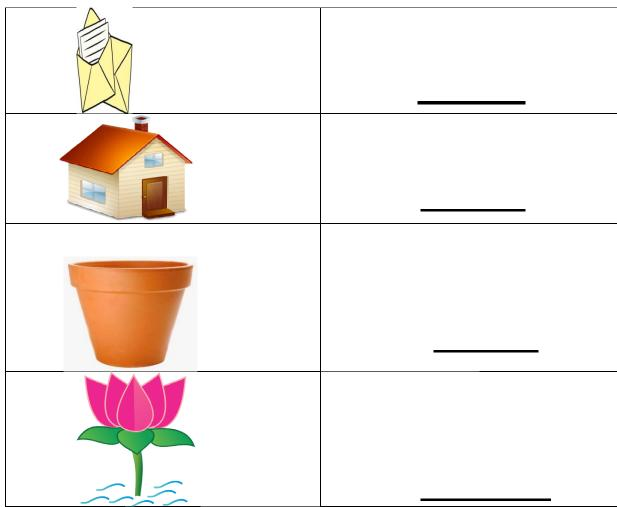
Ending Sounds b, d, f, g

Circle the ending sounds.



HOLIDAYS HOMEWORK . CLASS- PRE- PRIMARY

दिनांक		नाम
	चित्र पहचान कर सही व्यंजन लिखे।	



HOLIDAYS HOMEWORK . CLASS- PRE- PRIMARY

दिनांक____ नाम___

चित्र पहचानकर सही अक्षर पर गोला लगाओ ।



SLS DAV PUBLIC SCHOOL MAUSAM VIHAR DELHI-51 HOLIDAYS HOMEWORK . CLASS- PRE- PRIMARY


Join the dots and create a picture

DATE-	NAME-	



HOLIDAYS HOMEWORK. CLASS- PRE- PRIMARY

Spot the difference



SLS DAV PUBLIC SCHOOL MAUSAM VIHAR DELHI-51 HOLIDAYS HOMEWORK . CLASS- PRE- PRIMARY

Draw the missing one according to size.

Big	small	Smallest
Long	Short	Shortest
Tall	Short	Shortest